# THE RILEY

Building With Excellence Since 1994

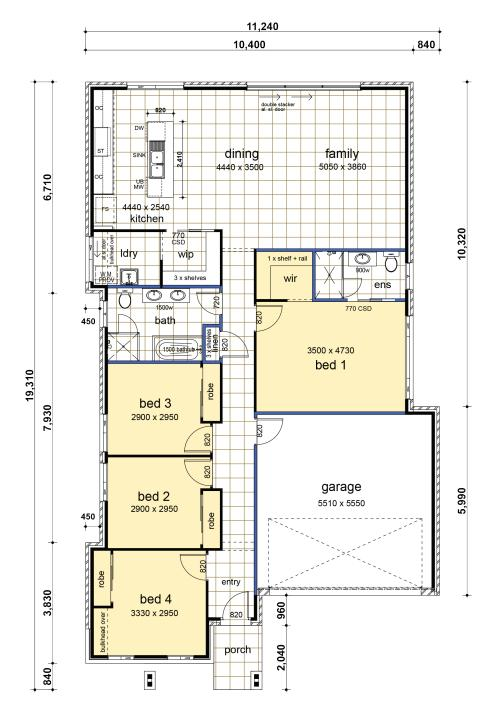








# RILEY 20



### **PACKAGE INCLUDES:**

- "Colour on" concrete driveway (up to 50 Sqm)
- Ceramic floor tiles to common areas
- Carpet to remainder of house
- 1200mm high wall ceramic tiling to bed 1 ensuite & main bathroom x 1
- 5 sensor alarm package
- Vertical blinds to all windows (exc. wet area & garage)
- Flyscreens to all windows
- Standard Basix costs
- Facade in face brick as designed
- Construction site fencing
- 32MPA salinity resistant house slab

DATA	
1. Ground	147.85
2. Garage	33.50
3. Porch	3.12
4. Covered Area	1.86
	186.33m <sup>2</sup>

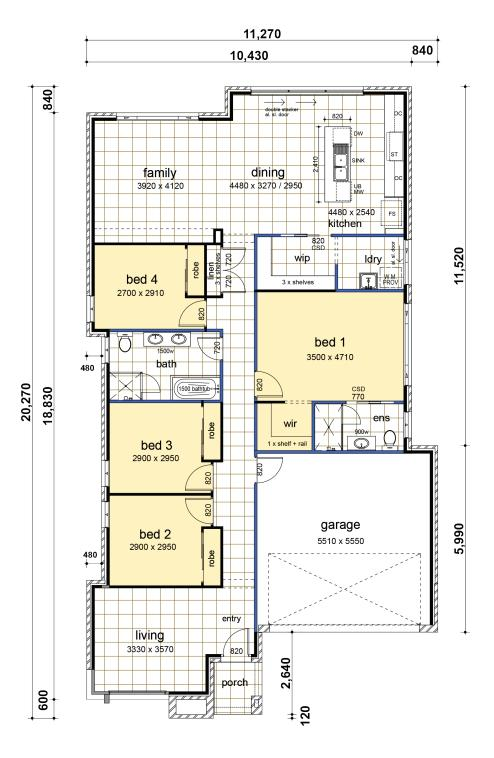
Suits 12.4m wide zero lot block or 13.1m without zero lot.

Floor Plan drawn with Baily Facade



Plans Copyright of Casaview Homes

# **RILEY 21**



### **PACKAGE INCLUDES:**

- "Colour on" concrete driveway (up to 50 Sqm)
- Ceramic floor tiles to common areas
- Carpet to remainder of house
- 1200mm high wall ceramic tiling to bed 1 ensuite & main bathroom x 1
- 5 sensor alarm package
- Vertical blinds to all windows (exc. wet area & garage)
- Flyscreens to all windows
- Standard Basix costs
- Facade in face brick as designed
- Construction site fencing
- 32MPA salinity resistant house slab
- Colorbond custom orb roof

DATA	
1. Living Areas	156.77
2. Garage	33.50
3. Porch	2.62
	192.89m <sup>2</sup>

Suits 12.4m wide zero lot block or 13.2m without zero lot.


Floor Plan drawn with Flinn Facade



ON DISPLAY NOW AT HOMEWORLD LEPPINGTON II



Plans Copyright of Casaview Homes



### 820 alfresco 2640 x 2910 dining 5000 x 3900 5000 x 2640 kitchen family 4650 x 2910 / 5170 ldry wip 820 linen robe bed 3 2900 x 2950 320 nook 2620 x 1800 22,430 (1500 bathtub 23,510 bath 820 1500w 720 CSD 770 bed 1 1500w $\bigcirc$ 3750 x 3680 living 2790 x 4650 iw 1 x shelf + rail 820 bed 2 3000 x 2950 robe 450 garage 5510 x 5550 robe entry bed 4 2710 x 3570 2,280 11,240

## **RILEY 24**

### **PACKAGE INCLUDES:**

- "Colour on" concrete driveway (up to 50 Sqm)
- Ceramic floor tiles to common areas
- Carpet to remainder of house
- 1200mm high wall ceramic tiling to bed 1 ensuite & main bathroom x 1
- 5 sensor alarm package
- Vertical blinds to all windows (exc. wet area & garage)
- Flyscreens to all windows
- Standard Basix costs
- Facade in face brick as designed
- Construction site fencing
- 32MPA salinity resistant house slab

DATA	
1. Ground	174.66
2. Garage	33.29
3. Porch	4.44
4. Alfresco	7.68
	220.07m <sup>2</sup>

Suits 12.4m wide zero lot block or 13.1m without zero lot.

Floor Plan drawn with Hopkins Facade



Plans Copyright of Casaview Homes

CASAVIEW CONSTRUCTIONS PTY LTD
ABN 83 063 937 931

Builders Licence No 55277C Tel: (02) 8783 8800 Fax: (02) 8783 7794

Note: Images used throughout are for illustration purposes and do not represent actual standard inclusions. All designs are subject to relevant authority approvals.